Low-Voltage Fuse Systems Cylindrical Fuse Systems

Cylindrical fuse links qG

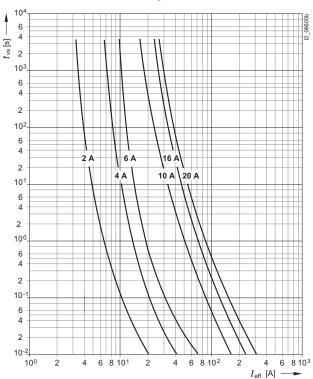
Characteristic curves

Series 3NW6 30.-1

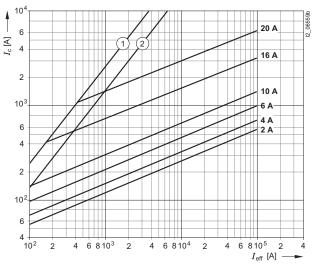
Size: $8 \text{ mm} \times 32 \text{ mm}$

Operational class: gG Rated voltage: 400 V AC Rated current: 2 ... 20 A

Time/current characteristics diagram

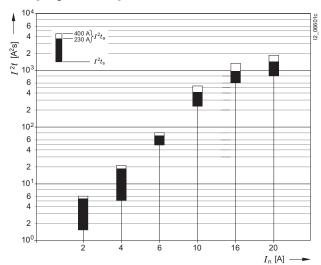


Current limitation diagram



- ① Peak short-circuit current with largest DC component
- 2 Peak short-circuit current without DC component

Melting I^2t_s values diagram



Туре	I_{n}	P_{V}	$\Delta \vartheta$	I^2t_s	I^2t_a
				1 ms	400 V AC
	Α	W	K	A ² s	A ² s
3NW6 302-1 3NW6 304-1 3NW6 301-1	2 4 6	2 1.5 1.5	27 19 20.5	1.6 5 48	6 21 85
3NW6 303-1 3NW6 305-1 3NW6 307-1	10 16 20	0.7 1.1 1.7	15 29 34.5	230 600 790	530 1400 1800