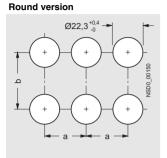
Project planning aids

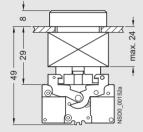
Dimensional drawings

Mounting dimensions



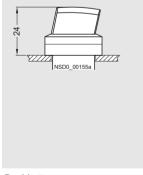
Molded-plastic version, round

Pushbuttons and switches, illuminated pushbuttons or illuminated switches with flat button

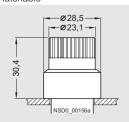


With single-pole contact block (and lampholder)

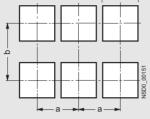
Selector switch or illuminated selector switch



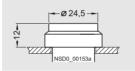
Pushbutton with raised button, latchable



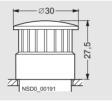
Square version



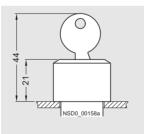
Pushbutton or illuminated pushbutton with raised button



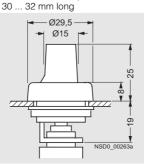
Mushroom pushbutton, illuminated mushroom pushbutton, push-pull-button or illuminated push-pull-button, Ø 30 mm



RONIS key-operated switches



Actuator for potentiometer with shaft \emptyset 6 mm,

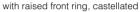


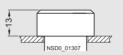
Minimum distance	а	b
Contact blocks (1 contact) and lampholder • For front plate mounting, with screw terminals • For front plate mounting, with spring-loaded terminals • For use on PCB, with solder pin connections	30 ¹⁾ 30 ¹⁾ 30 ¹⁾	45 30 ¹⁾ 30 ¹⁾
Contact blocks with 2 contacts For front plate mounting 	30 ¹⁾	50
When using holders for labeling plates • 12.5 mm × 27 mm • 27.0 mm × 27 mm	30 ¹⁾ 30 ¹⁾	45 ²⁾ 60

 $^{1)}$ For mushroom pushbutton, EMERGENCY-STOP and push-pull button: Note mushroom diameter d = 40 mm or 60 mm.

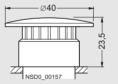
²⁾ 60 mm with contact blocks having two contacts.

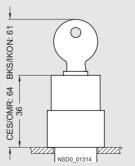
Pushbutton with raised front ring Pushbutton



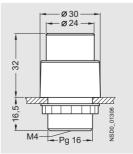


Mushroom pushbutton, illuminated mushroom pushbutton, push-pull-button or illuminated push-pull-button, Ø 40 mm



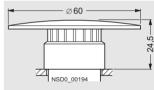


Pushbutton with extended stroke





Mushroom pushbutton, illuminated mushroom pushbutton, push-pull-button or illuminated push-pull-button, Ø 60 mm



Joystick switch



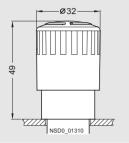
 82 with mechanical interlock, 77 without mechanical interlock

BKS, CES, IKON, O.M.R. keyoperated switch

Molded-plastic version, round

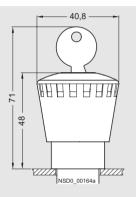
EMERGENCY-STOP mushroom pushbutton, Ø 32 mm, with rotate-to-unlatch

mechanism



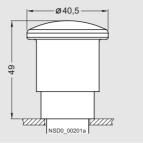
EMERGENCY-STOP mushroom pushbutton with BONIS key-operated switch

with RONIS key-operated switch



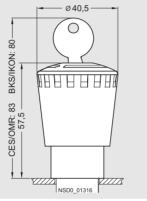
EMERGENCY-STOP mushroom

pushbutton, Ø 40 mm, with pull-to-unlatch mechanism



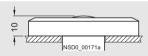
EMERGENCY-STOP mushroom pushbutton with BKS, CES, IKON, O.M.R.

key-operated switch

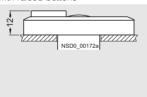


Twin pushbutton (round feed-through opening)

Twin pushbutton, with flat buttons



Twin pushbutton, with raised buttons



Accessories for plastic version, round

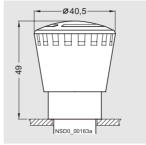
Holders



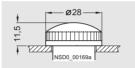


EMERGENCY-STOP mushroom pushbutton,

Ø 40 mm, with rotate-to-unlatch mechanism



Indicator lights



0 V//// NSD0_01312

Project planning aids

Ø 60

EMERGENCY-STOP mushroom

pushbutton, Ø 60 mm, with rotate-to-unlatch

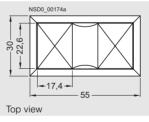
mechanism

Acoustic signal device



Twin pushbutton

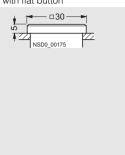
with or without indicator light



Project planning aids

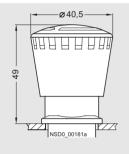
Plastic version, square

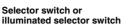
Pushbuttons and switches, illuminated pushbuttons or illuminated switches with flat button

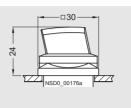


EMERGENCY-STOP mushroom pushbutton

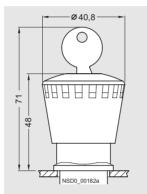
with rotate-to-unlatch mechanism







EMERGENCY-STOP mushroom pushbutton with RONIS key-operated switch



Accessories for plastic version, square

Holders

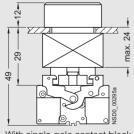


Blanking plug



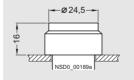
Metal version, round

Pushbutton or illuminated pushbutton with flat button

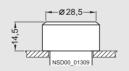


With single-pole contact block (and lampholder)

Pushbutton or illuminated pushbutton with raised button

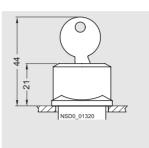


Pushbutton or illuminated pushbutton, latching, with flat button



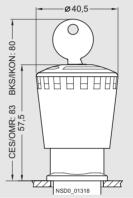
RONIS key-operated switches

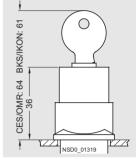
BKS, CES, IKON, O.M.R. key-operated switch



EMERGENCY-STOP mushroom pushbutton

with BKS, CES, IKON, O.M.R. key-operated switch

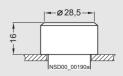






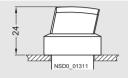


Pushbutton with raised front ring

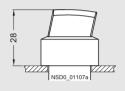


Metal version, round

Selector switch or illuminated selector switch, standard

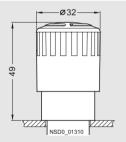


Selector switch or illuminated selector switch, heavy duty



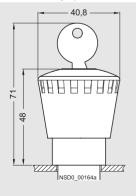
EMERGENCY-STOP mushroom pushbutton, Ø 32 mm, with rotate-to-unlatch

W 32 mm, with rotate-to-unlater mechanism



EMERGENCY-STOP mushroom pushbutton

with RONIS key-operated switch

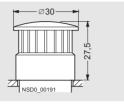


Accessories for metal version, round

Holders



Mushroom pushbutton, illuminated mushroom pushbutton, push-pull-button or illuminated push-pull-button, Ø 30 mm

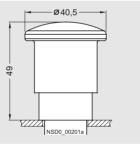


Selector switch or illuminated selector switch, with long handle

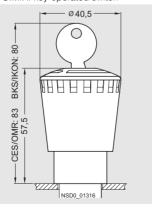


EMERGENCY-STOP mushroom pushbutton, Ø 40 mm, with pull-to-unlatch

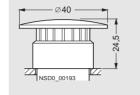
Ø 40 mm, with pull-to-unlatch mechanism



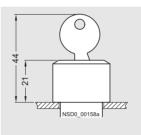
EMERGENCY-STOP mushroom pushbutton with BKS, CES, IKON, O.M.R. key-operated switch



Mushroom pushbutton, illuminated mushroom pushbutton, push-pull-button or illuminated push-pull-button, Ø 40 mm



RONIS key-operated switches

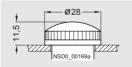


EMERGENCY-STOP mushroom pushbutton,

Ø 40 mm, with rotate-to-unlatch mechanism

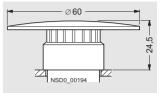


Indicator lights

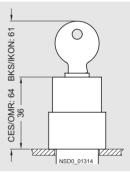


Project planning aids

Mushroom pushbutton, illuminated mushroom pushbutton, push-pull-button or illuminated push-pull-button, Ø 60 mm

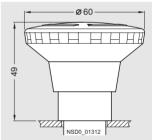


BKS, CES, IKON, O.M.R. key-operated switch



EMERGENCY-STOP mushroom pushbutton, Ø 60 mm, with rotate-to-unlatch

Ø 60 mm, with rotate-to-unlatch mechanism

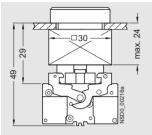


Project planning aids

Contact blocks and lampholders

Blocks with screw terminal, for front plate mounting

Pushbutton or illuminated pushbutton with contact blocks with 1 contact

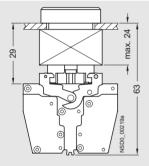


1 contact

Pushbutton with

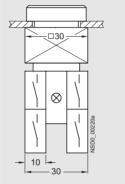
contact blocks with

Pushbutton or illuminated pushbutton with contact blocks with 2 contacts

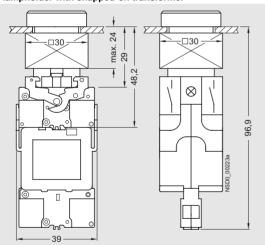


NSD0 0021 20

Illuminated pushbutton with contact blocks with 2 contacts and lampholder



Illuminated pushbutton with contact blocks with 1 contact and lampholder with snapped-on transformer

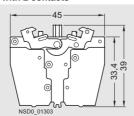


Blocks with spring-loaded terminal, for front plate mounting

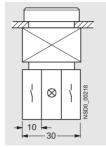
Contact block with 1 contact



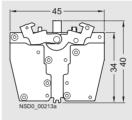
with 2 contacts



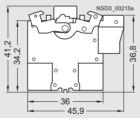
Illuminated pushbutton with contact blocks with 1 contact and lampholder



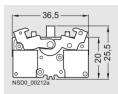
Contact block with 2 contacts, diode element



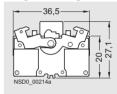
BA 9s lampholder with separate lamp test function



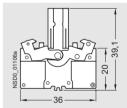
Contact block with 1 contact



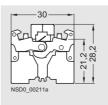
BA 9s lampholder without or with integrated voltage reducer



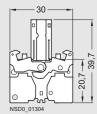
Lampholder with integrated LED



BA 9s lampholder



Lampholder with integrated LED



Contact block

Contact block with

- 18,5 -

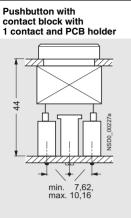
15,24

1 contact

-21-

ŧ.

Blocks with solder pins, for use on PCB



Holder for mounting 3 elements

Holder for pushbuttons





Solder pin spacing

23

min. 7.62 max. 10.16

Solder pin Ø1.3 *0.1
 PCB holder
 Centring hole Ø4.2 *0.1
 Lampholder

NC

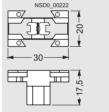
in T

324

15.1

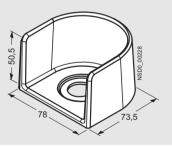
4

NO (1)



Accessories for front plates

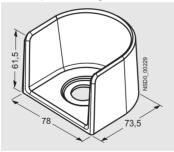
3SB39 21-0AK, -0AP protective collars For EMERGENCY-STOP mushroom pushbuttons without key-operated switch For front plate mounting¹⁾



¹⁾ Can be used with a front plate thickness up to 4 mm.

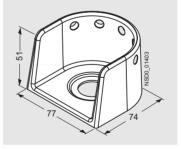
3SB39 21-0AX protective collars For EMERGENCY-STOP mushroom

For EMERGENCY-STOP mushroom pushbuttons with key-operated switch For front plate mounting¹⁾



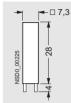
3SB39 21-0CG protective collars For mushroom pushbuttons, for 5 padlocks

For front plate mounting¹⁾



Project planning aids

Lampholders Wedge base W2 x 4.6 d



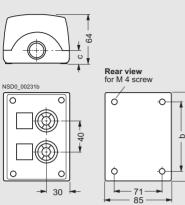
UCD I

7.5

Project planning aids

Enclosures

Enclosure without protective collar, molded plastic

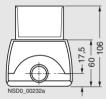


'n

top and bottom with knockouts for one gland each

Number of command positions	Length a	Distance b	Distance c
1	85	54	17.5
2	114	83	17.5
3	154	123	17.5
4	194	163	17.5
6	280	249	20.5

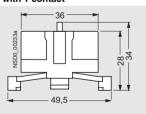
Enclosure with protective collar, molded plastic



top and bottom with knockouts for one gland each

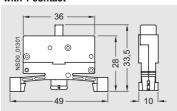
Blocks with screw terminals, for floor mounting

Contact block with 1 contact

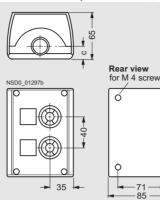


Blocks with spring-loaded terminals, for floor mounting

Contact block with 1 contact



Enclosure without protective collar, metal



-0-

top and bottom with opening for one gland each

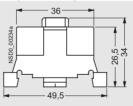
Number of command positions	Length a	Distance b	Distance c
1	85	54	21
2	114	83	21
3	154	123	21
4	194	163	21
6	280	249	21

Enclosure with protective collar, metal



top and bottom with opening for one gland each

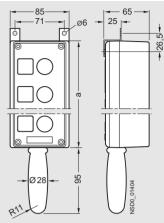
BA 9s lampholder without or with integrated voltage reducer



Lampholder with

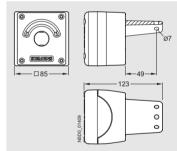
integrated LED

Enclosure with handle, metal

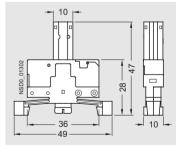


Number of command positions	Length a
1	84
2	113
3	154
4	193
6	280

Enclosure with protective collar for 3 padlocks, metal



Lampholder with integrated LED



Fixpoint terminal

